

InTech - Open Access Publisher University Campus, STeP Ri Slavka Krautzeka 83/A 51000 Rijeka, Croatia T/F +385 51 770 447 E info@intechopen.com

www.intechopen.com

YOUR CHAPTER BY STATS AND NUMBERS

SEP 02, 2014

Chapter metrics for "Impact of Systemic Insecticides on Organisms and Ecosystems", published in the book:

Insecticides - Development of Safer and More Effective Technologies



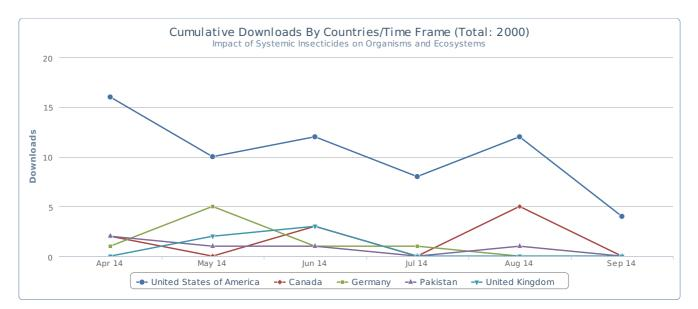
Edited by: Stanislav Trdan

ISBN 978-953-51-0958-7 Publisher: InTech Publication date: January 2013

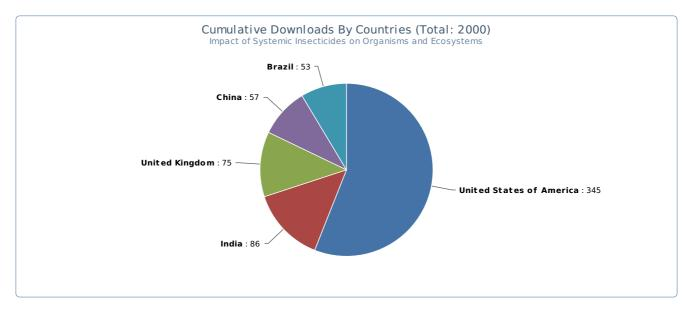
This document outlines some of the major factors influencing your paper statistics. The following are taken into consideration:

- 1. Cumulative downloads by countries/time frame
- 2. Cumulative downloads by countries
- 3. Cumulative downloads by time frame



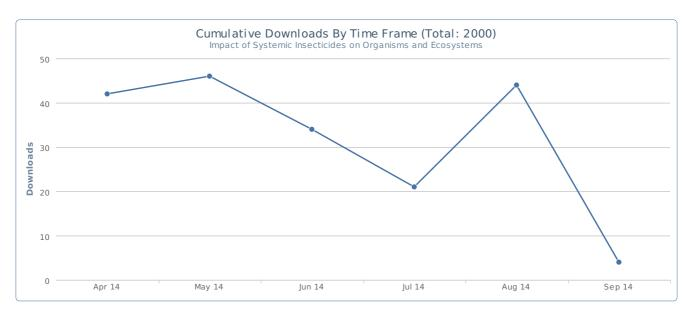


The first graph shows the number of chapter downloads in the last six months by country. The countries represented in the graph are the TOP 5 countries from which your paper was accessed.



The pie chart above shows the download share by country. Again, the countries represented in the graph are the TOP 5 countries from which your paper was accessed.





The last graph presents the accumulated download share in the last six months. The time period is defined from the publication date up to today.

For more information about your chapter statistics log in into your author's profile by following the link below

http://www.intechopen.com/account/login

Once logged in, you can choose one of the options in the Charts selection. By defining the time frame, a summary of the total number of downloads by countries within the selected time period will be displayed. You can also view specific charts referring only to countries, or to a time frame of your choice.

Thank you for choosing InTech as your Open Access publisher.